



Finished size: 513/4" x 513/4"

Introducing Andover Fabrics new collection:

Garden Fresh

Fabrics by Gail Kessler
Quilt designed by Gail Kessler
Machine Quilted by Barbara Persing



makower uk®

1384 Broadway · New York, NY 10018 · (800) 223-5678 www.andoverfabrics.com

Garden Fresh Quilt

Introducing Andover Fabrics new collection: Garden Fresh Quilt designed by Gail Kessler and machine quilted by Barbara Persing

Welcome

Oh, so fast! This adorable quilt, perfect for any kitchen or garden room goes together in a flash. Celebrate your vegetable garden (or just vegetables) with this fun fabric collection and sew a loving gift for your favorite gardener.

Notice that the outer border strips are cut centered on the vegetable stripe with the light green strip visible on both sides. Cut strips carefully centering veggies to get the same look.

Feel free to cut the $7\frac{1}{2}$ " vegetable panel squares centering any vegetable and arrange them in the quilt as you please.

Quilt finishes 513/4" x513/4"

Blocks and Finished Sizes

- (4) Nine-Patch Blocks 7" x 7"
- (12) Rail Fence Blocks 7" x 7"

Fabric Requirements and Cutting Directions

4136-G	¾ yard	Vegetable Squares	(panels)
--------	--------	-------------------	----------

Cut (9) 7½" squares, centered on vegetable panels

4145-G 3/8 yard Green/White Dotted Loops Print (blocks)

Cut (4) $2\frac{7}{8}$ " squares

Cut (2) 27/8" x width of fabric strips

*4143-G 11/8 yards Green/Multicolor Dot Print (blocks, inner border)

Cut (16) $2\frac{7}{8}$ " squares

Cut (6) 27/8" x width of fabric strips

Cut (4) 27/8" x 351/2" strips

4141-C 1/4 yard Gray Bubble Print (Nine-Patch blocks, inner border corner squares)

Cut (16) 27/8" squares

*4140-G 1/4 yard Light Green/Green Lattice Print (blocks)

Cut (4) 27/8" squares

Cut (1) 27/8" x width of fabric strip

4138-G 13/8 yards White/Green Vegetable Border Stripe (outer border)

Cut (4) 6½" x 40¼" strips lengthwise, centered on large vegetable stripe

4139-G 3/8 yard Light Green/Multicolor Vegetable Print (outer border corners)

Cut (4) $6\frac{1}{2}$ " squares

*4140-G 3½ yards Light Green/Green Lattice Print (backing)

Cut and piece to fit quilt top with 4" overlap on all sides.

*4143-G % yard Green/Multicolor Dot (binding)

Cut (6) 2½"" x width of fabric strips

^{*}Additional yardage needed for binding or backing (see below).

Garden Fresh Quilt

Making the Blocks and Pieced Border

- 1. Referring to Diagram A, stitch 3 rows using 1 green/white dotted loop 2½" square, 4 green/multicolor dot 2½" squares, 3 gray bubble, and 1 lattice print 2½" square. Sew rows together to make Nine-Patch block. Trim, if needed, to 7½". Make 4.
- 2. Stitch together 2 green/multicolor dot and 1 lattice width of fabric strips to make strip set (Diagram B). Make 1. Cut 4 segments 7½" wide to make Rail Fence blocks. In same manner, make 2 strip sets using 2 green/multicolor dot width of fabric strips and 1 green/white dotted loop width of fabric strip each. Cut 8 segments 7½" wide to make Rail Fence blocks.

Assembling the Quilt

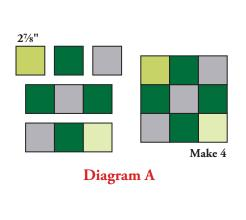
Please refer to Assembly Diagram and quilt photo throughout assembly. Watch orientation of blocks and panel squares carefully.


3. Stitch 2 rows using 3 vegetable panels and 2 green/loop Rail Fence blocks, alternating. Sew 2 rows using 2 green/loop Rail Fence blocks, 2 Nine-Patch blocks, and 1 green/lattice Rail Fence block. Sew 1 row using 3 vegetable panels and 2 green/lattice Rail Fence blocks. Stitch rows together to make quilt center.

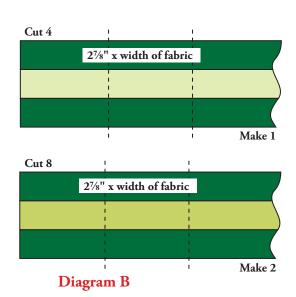
- 4. Stitch green/multicolor dot 35½" strips to sides. Stitch gray bubble 27/8" squares to ends of remaining green/multicolor 35½" strips and stitch to top and bottom.
- 5. Stitch vegetable border stripe 40½" strips to sides. Stitch light green/multicolor vegetable print 6½" squares to ends of remaining vegetable border stripe 40¼" strips and stitch to top and bottom.

Finishing the Quilt

Layer quilt with batting and light green/green lattice print backing. Quilt as desired. Bind with green/multicolor dot to finish quilt.









Quilt Diagram

1384 Broadway New York, NY 10018 (800) 223-5678 www.andoverfabrics.com

Garden Fresh

Andover Fabrics**

by Gail Kessler

